

# STAR Conference Milan 27 March 2018

## Disclaimer

This document has been prepared by Datalogic S.p.A. (the "Company") for use during meetings with investors and financial analysts and is solely for information purposes. The information set out herein has not been verified by an independent audit company.

Neither the Company nor any of its subsidiaries, affiliates, branches, representative offices (the "Group"), as well as any of their directors, officers, employees, advisers or agents (the "Group Representatives") accepts any responsibility for/or makes any representation or warranty, express or implied, as to the accuracy, timeliness or completeness of the information set out herein or any other related information regarding the Group, whether written, oral or in visual or electronic form, transmitted or made available.


This document may contain forward-looking statements about the Company and/or the Group based on current expectations and opinions developed by the Company, as well as based on current plans, estimates, projections and projects of the Group. These forward-looking statements are subject to significant risks and uncertainties (many of which are outside the control of the Company and/or the Group) which could cause a material difference between forward-looking information and actual future results.

The information set out in this document is provided as of the date indicated herein. Except as required by applicable laws and regulations, the Company assumes no obligation to provide updates of any of the aforesaid forward-looking statements.

Under no circumstances shall the Group and/or any of the Group Representatives be held liable (for negligence or otherwise) for any loss or damage howsoever arising from any use of this document or its contents or otherwise in connection with the document or the aforesaid forward-looking statements.

This document does not constitute an offer to sell or a solicitation to buy or subscribe to Company shares and neither this entire document or a portion of it may constitute a recommendation to effect any transaction or to conclude any legal act of any kind whatsoever.

This document may not be reproduced or distributed, in whole or in part, by any person other than the Company. By viewing and/or accepting a copy of this document, you agree to be bound by the foregoing limitations.





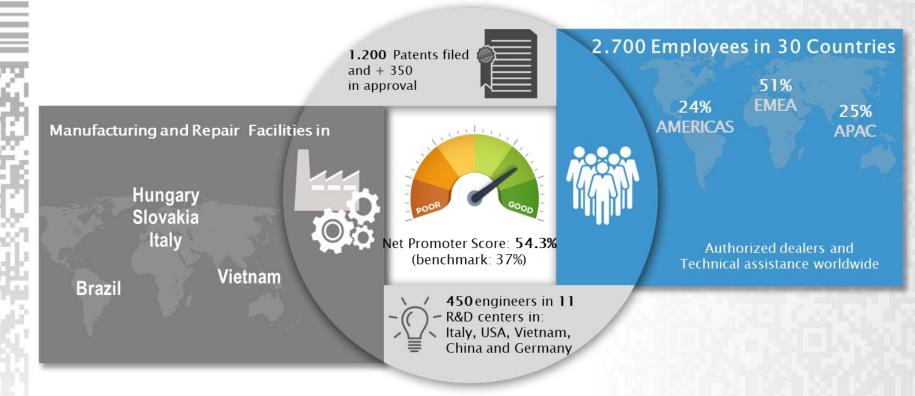
# **Group Overview**



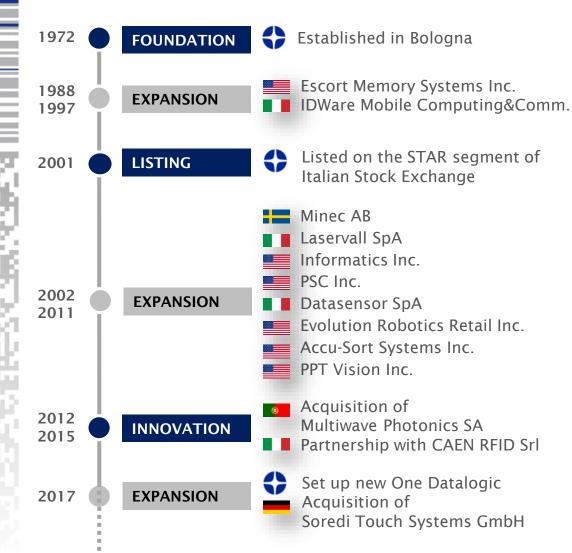
# Datalogic at a glance

Global technology leader in the **automatic data capture** and **process automation** markets, in the **Retail**, **Manufacturing**, **Transportation & Logistics**, and **Healthcare** industries.

Founded in 1972, listed on the Italian Stock Exchange since 2001.



# Over 40 years of Technological Innovation









# A Wide Geographical Footprint



Note: Breakdown by area based on FY 2017 revenues





Market Segment: STAR MTA

Reuters Code: DAL.MI

**Bloomberg Code**: DAL IM

Outstanding Shares: 58,446,491

Share Par-Value: 0.52 Euro each

Ticker: DAL

Price (March 22, 2018): 28.95 Euro

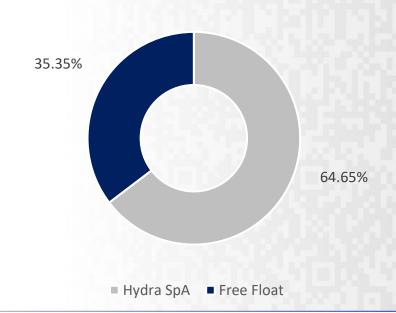
Market Cap (March 22, 2018): 1.70 B Euro

**Auditing Company: EY** 

#### **DATALOGIC PRICE PERFORMANCE**



#### SHAREHOLDERS' STRUCTURE







# Strategy and Outlook



# Unique Player across IA and ADC Markets

DATALOGIC is the only player across the Global competitive landscape who can boast a wide and consolidated experience in both the two fields of:

- Industrial Automation (dating back to the foundation of the company)
- Automatic Data Capture (leadership deriving from the acquisition of PSC USA)

**AUTOMATIC DATA CAPTURE** 

**INDUSTRIAL AUTOMATION** 





# A New Organisation by Verticals...









# ...with a Wide and Complementary Offer...





## ...Innovative Solutions...

#### SELF-SHOPPING



Self-shopping allows customers to self-shop by directly scanning their own groceries with a Joya device or a smartphone. Shopevolution creates an exciting shopping experience for customers while providing increase in basket size, lower operational costs, and improved loyalty for retailers. While shopping, customers can bag items as they shop, check the running total, enjoy personalized promotions, and pay without queueing at the checkout.

# MARK & READ



Only Datalogic delivers end-to-end solutions for Direct Part Marking & Reading, from automated to manual deployments.

With the smallest marking head footprint, Datalogic products make mechanical installations extremely easy in every applications: from stand-alone marking stations to fully automated working center in production lines. Automated reading cameras and vision processors complete the solution with the industry's most intuitive interface, easy to deploy.

### DIMENSIONING & WEIGHING SYSTEMS



The process of shipping and managing freight expenses is now dependent on the weight of the freight and the space it occupies. Determining these characteristics and associating them with an order or shipment is essential to maximize shipping economy. Datalogic Dimension Weigh Scan systems provide a complete solution of dimensioners, scales, and bar code readers, to provide certified parcel profiles. The system integrates the bar code, weight and dimension data into a single message that can be used for sortation and verification.



# ...and a state of the art Customer Service

MULTI-LINGUAL **PROFESSIONALS** 

EASE OF CARE (EoC) PROGRAMS FOR REPAIRS FAST TURNAROUND + FIXED COST= PEACE OF MIND

**PROJECT** MANAGEMENT

> **SERVICE TAILORED** TO SPECIFIC NEEDS

**FAST RESPONSE** 

STRONG PARTNERSHIPS WITH BEST IN CLASS SERVICE PROVIDERS

24/7 TECHNICAL SUPPORT

GLOBAL COVERAGE **ENSURED** 

**BROAD TECHNICAL EXPERTISE ACROSS THE** WHOLE PRODUCT RANGE

FEASIBILITY STUDY

**ROOT CAUSE ANALYSIS** AND REMEDIATION

remium Service Coverage Next business day from notification

Local language Both the 2 days and overnight options, with both ways freight included

Datalogic Repair Center or Authorized Service Partner

Available Warranty and out of warranty repairs

European Union, Norway, Switzerland, United States, Canada and Australia

ast turnaround

Within 3 business days from notification English The 5 days with one way freight included Available Warranty and out of warranty repairs

Argentina, Brazil, China, Colombia, Mexico, Turkey, Saudi Arabia, Bahrain, United Arab Emirates, Omān and Qatar tandard support

Within 5 business days from notification English Not available Not available Warranty and out of warranty repairs at the nearest DL repair center (may include customs clearance)

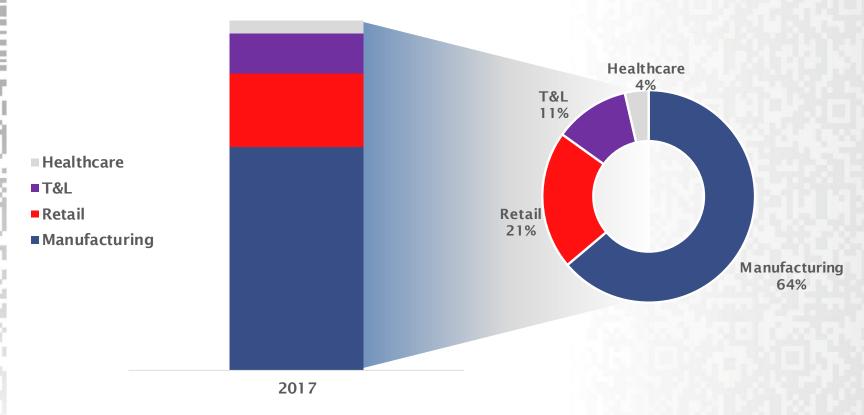
Rest of the World

**ODATALOGIC** 

www.datalogic.com

# Total Addressable Market





Source: VDC 2017 and Management estimates

# We play in a growing market

#### **RETAIL E-COMMERCE**



2016: 1.86 trillion USD

2021: 4.48 trillion USD

WAREHOUNSING AND LOGISTICS ROBOTICS



2016: 1.9 billion USD

2021: 22.4 billion USD



2016: 3.9 trillion USD

2025: 11.1 trillion USD

**Datalogic products and solutions** are essential for the **e-commerce**, the **robotics** and the **IoT** revolution

There has never been a more exciting time as this to operate in the market we play in

## Retail

#### Connecting People, Processes and Technology

#### **DATALOGIC PROPOSITION**



- Market Leader along the Retail supply chain from 1974 with the first scanner in Troy, Ohio to 2018 with the NRF exhibition in New York with the innovative frictionless shopping
- Datalogic was the first company to introduce the full imaging bi-optic POS
   scanner and to conceive a fully automated portal scanner
- New Data capture products for E-commerce and multichannel
- Data analytics for location based services, indoor navigation, customer tracking either for path and time spent in front of shelves

#### MARKET OUTLOOK

- 90% of transactions are still completed instore
- E-commerce drives change towards an omnichannel experience (brick and mortar - online shopping)
- RFID, video analytics, digital and interactive signage...are emerging technologies

#### **DATALOGIC RESULTS**

- 2017 Revenues €278.6 mln (-1.6% YoY), 49% of Revenues
- Double digit steady growth in EMEA, whilst NA heavily affected by forex effect
- Significant growth in APAC led by China



# Example of how retailers are evolving



# Manufacturing The factory of the future

#### **DATALOGIC PROPOSITION**



- With more than **45 years** of experience, **Datalogic** is a world-class product & solutions provider for track & trace processes and quality control systems
- Datalogic is providing multi-product portfolio to serve all the major manufacturing clients: Automotive, Food and Beverage, Automated Machinery and Electronics, and Intralogistics.
- Wide-range offer adapting to every customer
  - Safety

    Laser Sentinel
  - Traceability
     Identification products and Laser marking
  - Quality Control
     Machine Vision
- Expanding into Intralogistic solutions and Robotic/AGV guidance

#### MARKET OUTLOOK

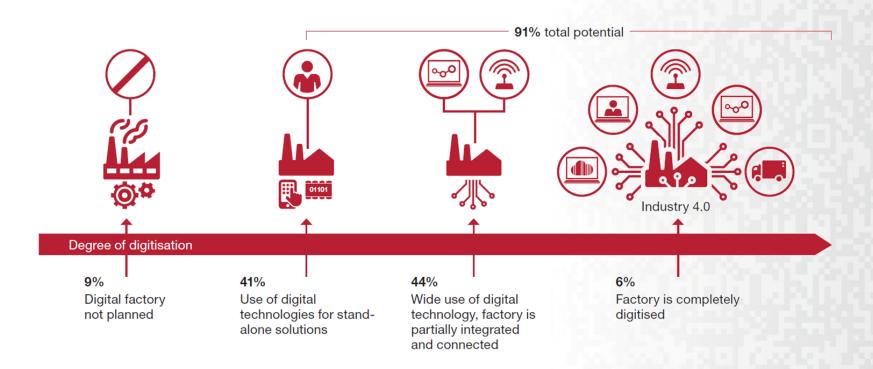
- Industry 4.0 is pushing for multitechnology adoption, product interoperability and enhancement self diagnostic capabilities
- The adoption of key digital technologies shows a strong growth over the next 5 years

#### **DATALOGIC RESULTS**

- Unique portfolio provider of smart, interconnected devices able to protect, identify, sense, check and mark
- 2017 Revenues €150.5 mln (+10.1% YoY), 27% of Revenues
- Performance driven by China (+ 64% YoY)



# Some numbers and trends: digital factory



Nine out of ten companies are investing in DIGITAL FACTORIES





# Transportation & Logistics Visibility and interaction with the customer

#### **DATALOGIC PROPOSITION**



- Datalogic sensors and vision systems guarantee the optimal traceability of packages and shipments
- The first generations of self-driving vehicles (autonomous shuttles and forklifts), used in controlled areas of the warehouse are being developed
- Datalogic is at the **forefront** of the development of **airport systems**, since 1984 with the **first automatic reading station** in Milan, to the recent contract with a main European hub in compliance with new IATA requirements.
- Datalogic's proven capabilities are reflected by the recent "Platinum" supplier qualification granted by a world leader in the shipping and logistics sector.

#### MARKET OUTLOOK

- Growth is driven by E-commerce: high speed sorting, ability to manage any size of parcel, and high flexibility
- Stationary Industrial, Vision Systems and Sensor&Safety are the fastest growing

#### **DATALOGIC RESULTS**

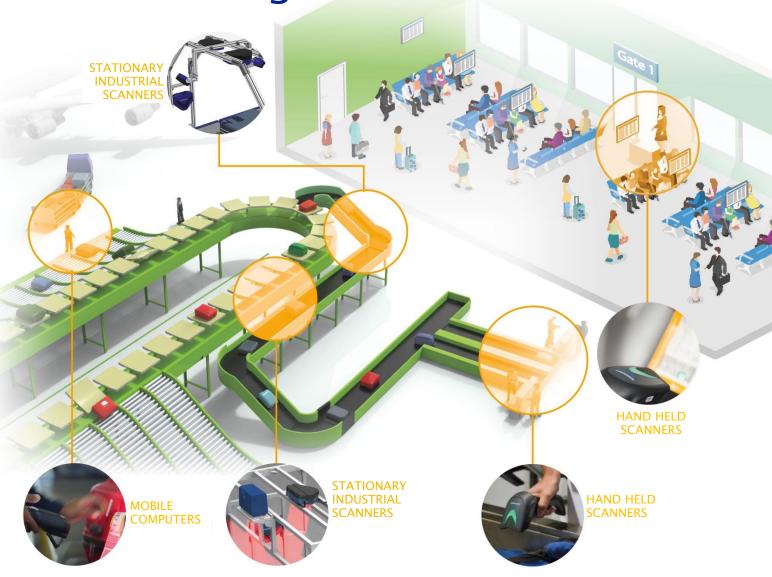
- 2017 Revenues €65.8 mln (+12.9% YoY), 12% of Revenues
- North America and APAC leading growth
- Double digit growth in the second half of the year



**Transportation & Logistics** 

#### **AIRPORT**

- Baggage Handling Systems
- Baggage & Cargo Reconciliation
- Out Of Gauge
- Check-in and Baggage Drop-off Handling
- Access Control





# Healthcare Meet regulations and Higher Patient Safety

#### **DATALOGIC PROPOSITION**



- Datalogic is the only company able to empower the entire Healthcare ecosystem from drug production to patient care or point of sale.
- Datalogic is the sole company providing unique product features for the HC industry such as:
  - Anti-microbial enclosures to enhance protection against germs and bacteria
  - Inductive charging technology for battery recharge avoiding maintenance cost related to contact damaging/wearing
  - Green spot good match to ensure positive medicine-patient identification
- LAB Analysis is also working to ensure the reliability of data based on the patient

#### MARKET OUTLOOK

- Growing global population above the age of 65 are driving demand for personalized care and services
- Counterfeit is a global problem, placing
   Datalogic's precision at a high advantage

#### **DATALOGIC RESULTS**

- 2017 Revenues €27.5 mln (+38.8% YoY), 5% of Revenues
- The fastest growing sector in 2017
- Double digit growth in North America



# A clear strategy

THE OBJECTIVE

THE SCOPE

THE ADVANTAGE

Keep on constantly growing, above market average, while significantly improving profitability

Remain a product company with new emphasis on solutions to satisfy the needs of End Users in the following Industries: Retail, Healthcare, T&L and Manufacturing

Become a significant player in North America and further establish in APAC with a growing presence in China

Consolidate our **position** in EMEA

Moving from a product to a Customer-centric Company, leveraging on our wide range of products that is able to fulfill our customers' needs for both data collection and process automation and providing end-to-end solutions across the entire flow of operations



# 2018 Outlook

- Grow in revenues at mid to high single digit rates
- Maintain a sound profitability through strong focus on gross operating margin improvements
- Further increase R&D investments & Distribution costs to improve our coverage and boost leadership in key areas (North America, APAC, Manufacturing)
- Maintain a Cash Generation profile
- T&L: keep growing in main Geo Areas, capturing ecommerce & CEP trends
- Retail: growth recovery in the Americas through new products and expanding sales organization





- HC: keep on substantially growing, both in North America & EMEA
- Manufacturing: keep on steady growing in China and other main Geo Areas, backed by strong demand for automation and further investments in sales organization in key Geo areas







 Good response of customers on new products launched in 2017; a solid pipeline of new products launches expected in 2018





# Technologies and Products



# **Product Innovation and Development**

- New product development process driven by customer needs
- A portfolio of more than 1.200 patents
- 9.1% of Revenues invested in R&D on a yearly basis, equal to over €55 million in 2017
- 13% of sales come from new products\*
- 11 Research & Development Centers
- 470 R&D resources, more than 450 Engineers, engaged in new product development and emerging technologies



<sup>\*</sup> Are considered new products the products announced in the last 24 months



# Datalogic Technology Roadmap



#### Goal:

Identification – selection – protection - development, of technologies needed to maintain the business performance in accordance with the company's objectives for the next 5 years

#### Methodology:

Define the **technology stack**, divided by:

- Core technologies: Not available on the market
- Product driven technologies: Used heavily in our products
- Solution driven technologies: Contribute to the consumer's experience

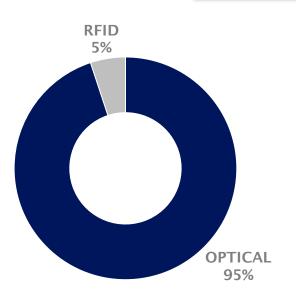


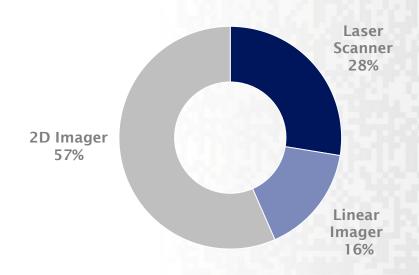


# Market split by Technology

Datalogic can offer all the technologies available for products identification

#### **Data Capture Technology**





Market Value: \$4.3 Bn

includes only Hand Held Scanners, Industrial Stationary Scanners and Point of Sale Check Out



2017 (base year 2016)



## 2017 New Products Introduction









# **Financials**



# Best ever results in Datalogic history



**FY2017 RESULTS** 

**REVENUES** 

€606.0

+5.1% (+6.0% at constant FX)

€103.3 EBITDA (+14.3%) 17.0% EBITDA MARGIN (+1.3 p.p.)

**€60.1**NET

INCOME

(+31%)

€ m

**Q4 RESULTS** 

**REVENUES** 

€155.3

+0.4%

(+3.7% at constant FX)

**€25.4**EBITDA
(+7%)

16.4% EBITDA MARGIN (+1.1 p.p.)

**€15.0**NET

INCOME

(+202%)

Net Cash position at €30.1

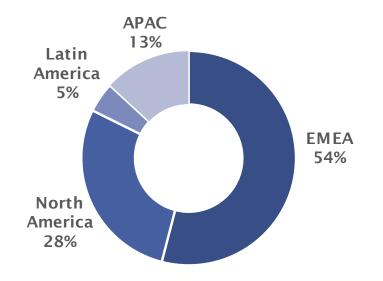
# Improvements across the whole P&L

€ m	FY2017	FY2016	Var%			
Revenues	606.0	576.5	5.1%	٠	Revenues up 5.1% to €606.0 m (+6.0% at constant exchange rate)	
Gross Operating Margin	288.4	265.1	8.8%		GOM showing steady improving	
%on Revenues	47.6%	46.0%			<b>trend at 47.6%</b> (around +160 bps vs 2016)	
Operating expenses	(202.7)	(192.3)	5.4%	٠	R&D on revenues from 8.7% to	
%on Revenues	(33.5%)	(33.4%)			9.1% (from 9% to 9,5% for	
EBITDA	103.3	90.4	14.3%		Datalogic Business)	
Ebitda margin	17%	15.7%		•	Timing effects & efficiencies on distribution costs (+2.3% YoY)	
EBIT	82.9	70.2	18.0%	٠	EBITDA margin at 17% mainly thanks to improvement in the	
Ebit margin	13.7%	12.2%			GOM	
EBT	75.5	66.9	12.8%	٠	Unfavorable forex and higher gross debt on financial costs	
Taxes	(15.4)	(21.0)	-27.0%		Tax rate at ~ 20%	
Net Income	60.1	45.8	31.0%		Impressive growth of net income	
% on Revenues	9.9%	8%			+31% to €60.1 m	
Exchange Rate	1.1297	1.1069				

# Group Revenues by country

#### **REVENUES BY GEOGRAPHIC AREA**

€m	FY 2017	FY 2016	Var%	
EMEA	327.5	304.5	7.5%	
North Americ	ta 171.4	178.3	(3.8%)	
Latin America	a 27.5	30.0	(8.5%)	
Asia Pacific	79.6	63.6	25.1%	
Total Reven	ues 606.0	576.5	5.1%	

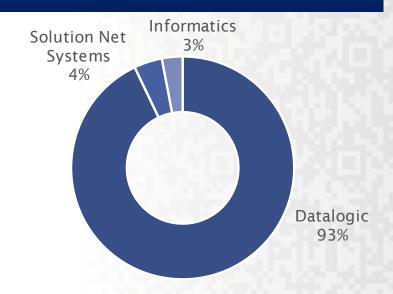


- Strong growth in APAC driven by China (+55%) in Manufacturing mainly
- Confirming leadership in EMEA led by Retail (+11%)
- NA growth driven by T&L (+11%) and Healthcare (+97%); strong performance of Solution Net Systems. Retail and Informatics negatively offsetting performance
- LA heavily impacted by FX and 2016 large deals

# Group Revenues & EBITDA by division

#### **REVENUES BY DIVISION**

€ m	FY2017	FY2016	Var%
Datalogic	564.0	534.2	5.6%
Solution Net Systems	24.7	20.2	22.5%
Informatics	20.6	24.4	(15.5%)
Adjustments	(3.3)	(2.3)	42.2%
<b>Total Revenues</b>	606.0	576.5	5.1%



 Datalogic driven by growth of Fixed Retail Scanners, Identification and Hand Held products.
 Strong growth through Channel towards SMEs (+14.2%)

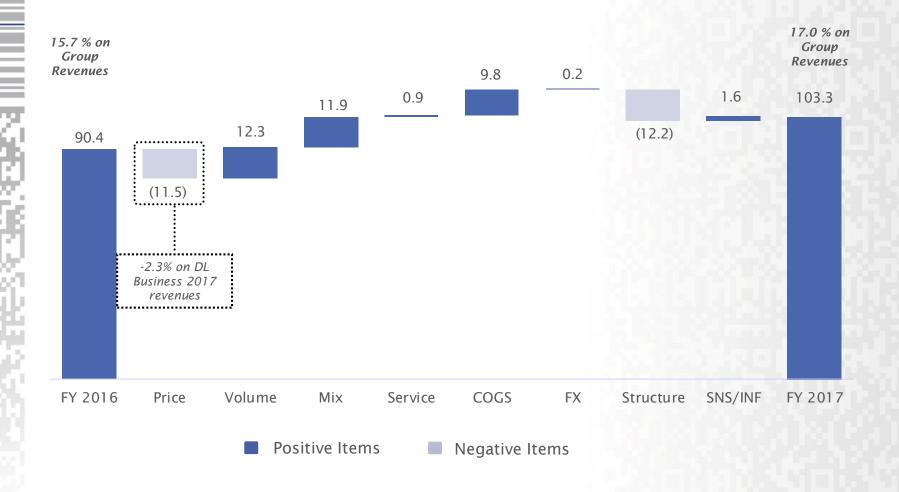
 Solution Net Systems strong top line growth (+22.5%) and sound turnaround in profitability

 Informatics top line still on downward trend but profitability turned positive

€m	EBITDA BY DIVISION				
		FY2017	FY2016		
	Datalogic	100.2	93.1		
	Solution Net Systems	2.9	(1.0)		
	Informatics	0.1	(1.5)		
	Total Group	103.3	90.4		

# EBITDA: actual vs last year

€ m



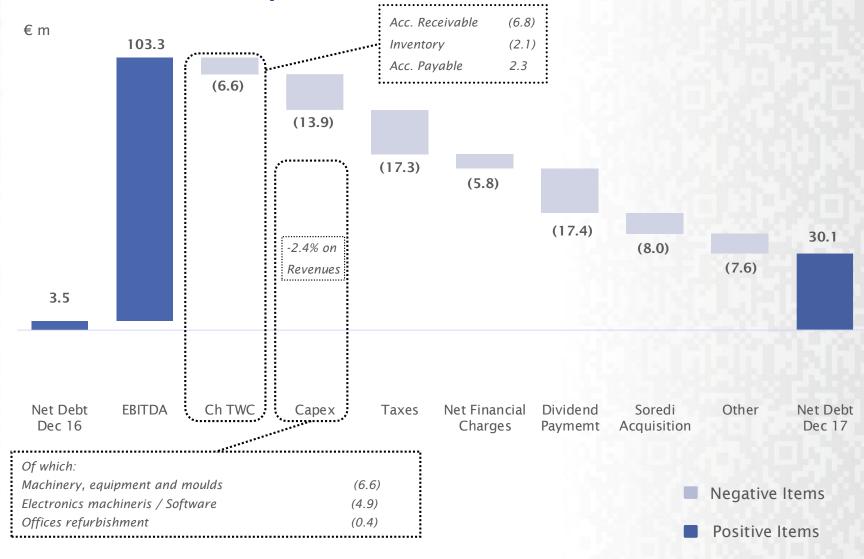




		<b>5</b> 25		A CARLO	95 (3)	
	Consolidated	Balanc	e Sheet			
	€ m					
		Dec 2016	Dec 2017		Dec 2016	Dec 2017
	Total Fixed Assets	371.7	347.9	Net Financial Position	(3.5)	(30.1)
72	Trade receivables	75.5	83.2			
溯	% on 12m rolling sales	13.1%	13.7%			
12%	Inventories	82.3	85.9		44	
鷌	% on 12m rolling sales	14.3%	14.2%			
1987	Trade payables	(104.6)	(107.7)	Net Equity	336.4	353.0
15%	% on 12m rolling sales	-18.1%	-17.8%			
缆	Trade Working Capital	53.2	61.5		13:	12.5
3/6	% on 12m rolling sales	9.2%	10.1%			
A	Other assets/liabilities	(92.1)	(86.5)			
- 55	Net Invested Capital	332.9	322.9	Total Sources	332.9	322.9



# Net Debt Analysis: Dec'16 - Dec'17







# IR CON IR Manager Vincenza Colucci

#### **IR CONTACTS**

Vincenza Colucci CDR Communication Srl Tel. +39 335 6909547 vincenza.colucci@cdr-communication.it

#### **IR** Assistant

Daniela Giglioli Tel. +39 051 3147109 Fax +39 051 3147205 E-mail daniela.giglioli@datalogic.com

ir@datalogic.com Via Candini, 2 40012 Lippo di Calderara di Reno Bologna - Italy

#### **NEXT EVENTS**

May 9th, 2018 1Q results

May 23<sup>rd</sup>, 2018 Shareholders' meeting

August 9th, 2018 6M results

November 13th, 2018 9M results

#### **DATALOGIC ON LINE**

www.datalogic.com

